# COVID-19 in Lake County, Ohio: October 21, 2020

This report summarizes available data for <u>total</u> COVID-19 cases in Lake County, Ohio, including both laboratory confirmed and probable cases, based on cumulative data entered in the Ohio Disease Reporting System as of 2:00 pm the day prior to issue. The level of detail provided has been determined appropriate, given the number of cases in Lake County, to ensure the protection of sensitive individual health information. All data are preliminary and subject to change.

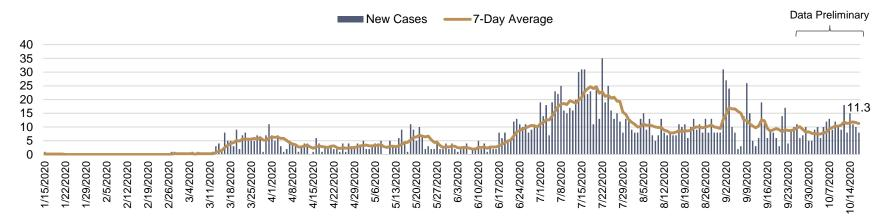
Total Cases: 1,884

# Lab Confirmed Cases: 1,821

New COVID-19 Cases by Event Date\*

# Probable Cases: 63

Antibody Positive: 16 Non-Antibody: 47

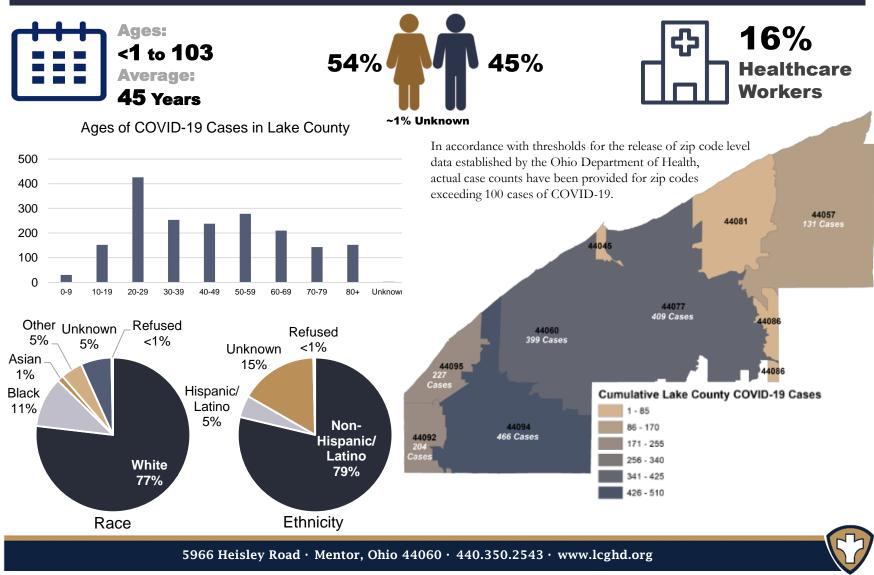


\*Event Date refers to the first date in a medical record associated with a given illness. For the vast majority of cases, the reported Event Date refers to the date of symptom onset (date on which the case first experienced COVID-19 symptoms). For the cases for which this date is unknown, the date presented refers to the date a specimen was collected for COVID-19 testing. Due to lags in testing and reporting, new cases may appear for dates several weeks in the past. A seven (7) day rolling average is included to assist in visualizing the trend, and the most recent value is indicated on the far right side of the graph.

5966 Heisley Road · Mentor, Ohio 44060 · 440.350.2543 · www.lcghd.org

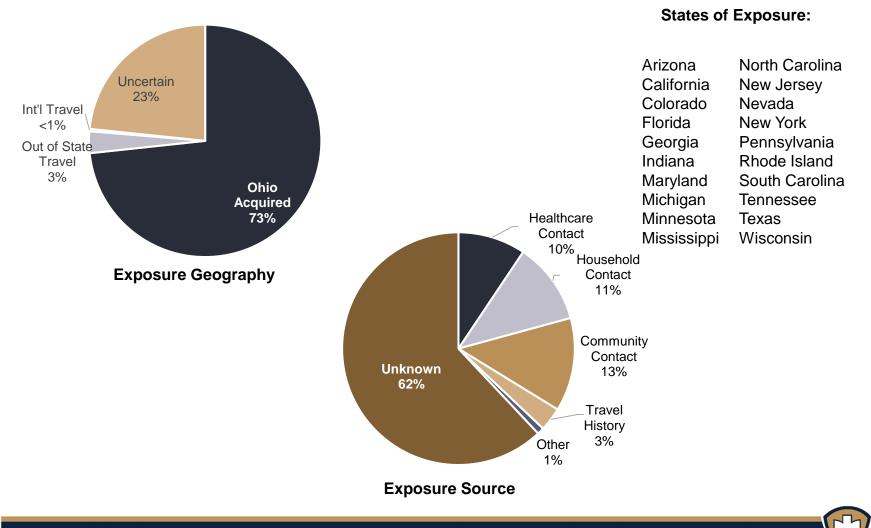
Page 1

### Cumulative Total COVID-19 Cases (N=1,884)



#### Page 2

# Cumulative Total COVID-19 Cases (N=1,884)

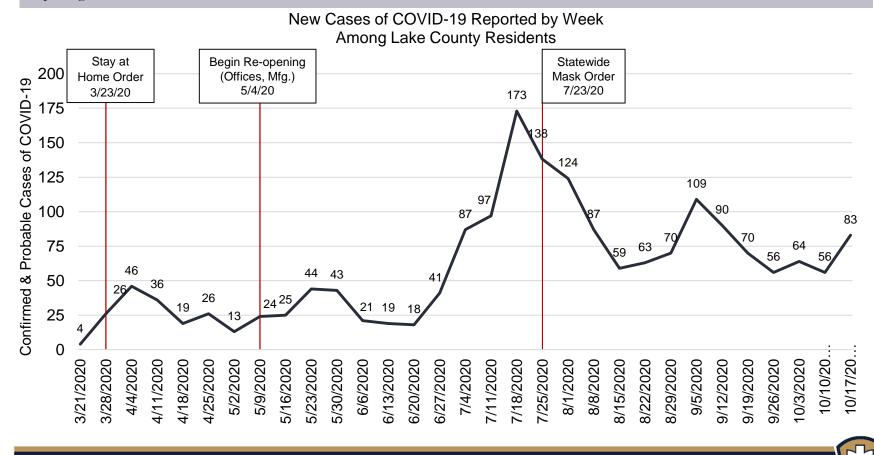


Page 3

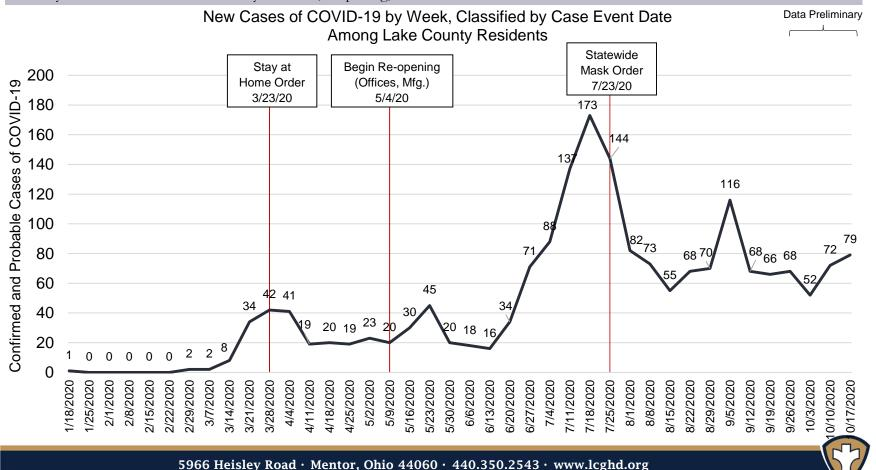
5966 Heisley Road · Mentor, Ohio 44060 · 440.350.2543 · www.lcghd.org

Page 4

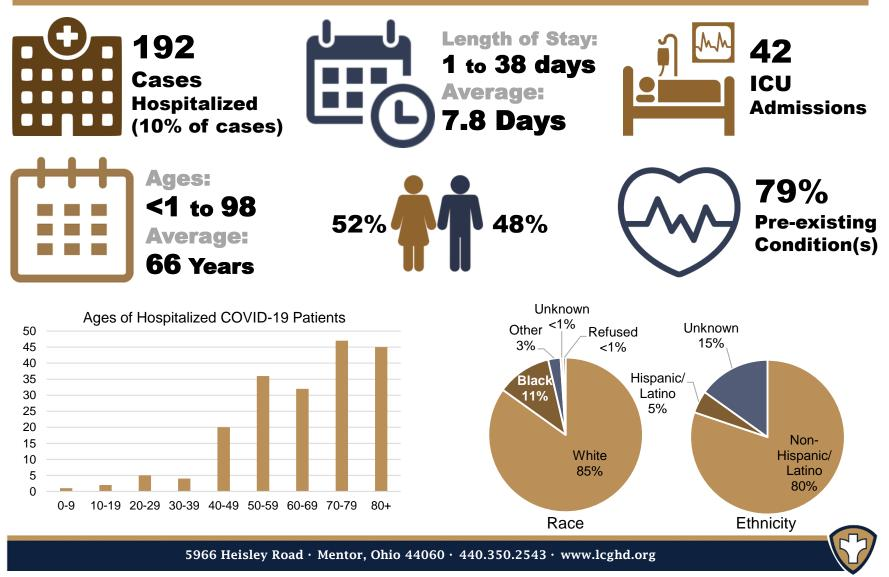
The following graph depicts the number of new cases among Lake County residents by week, classified by the date reported to LCGHD and thus added to the cumulative count (positive test or diagnosis according to CDC case definitions). For the purpose of this report, weeks run from Sunday through Saturday. Data reported for each week reflects the number of cases reported from the previous Sunday, ending on the Saturday date shown. The date reported is used because new cases are regularly reported with symptom onset dates several weeks or more in the past due to lags in testing, reporting, and case investigation. Dates for the Stay at Home Order, state reopening, and mask order are added for reference.



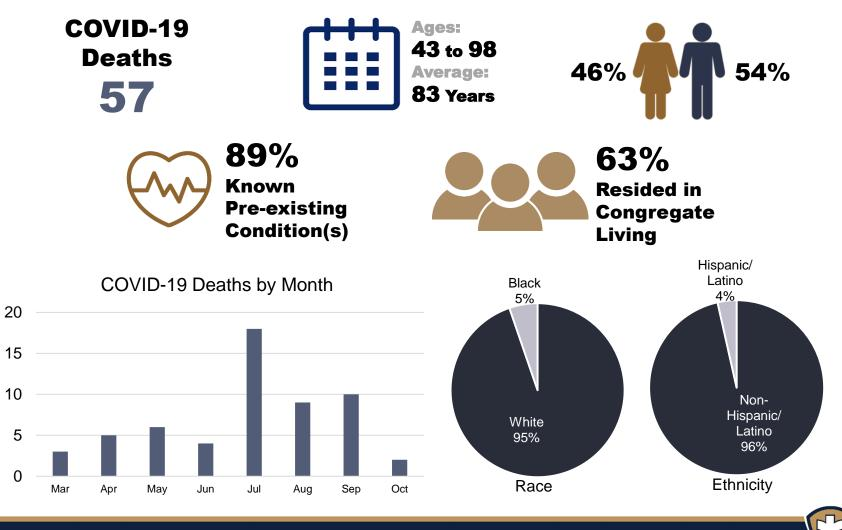
The following graph depicts the number of new cases among Lake County residents by week, classified by the event date, which is the first known date associated with a case. For most cases, this is the date of symptom onset (date on which the confirmed or probable case first experienced symptoms), but may reflect the date of test specimen collection in cases where onset date is unknown due to a case being asymptomatic or delays in the verification of the onset date during case investigation. For the purpose of this report, weeks run from Sunday through Saturday. Data reported for each week reflects the number of cases from the previous Sunday ending on the Saturday date shown. Dates for the Stay at Home, reopening, and mask orders are added for reference.



### **COVID-19 Hospitalizations (Cumulative)**



# **COVID-19 Deaths (Cumulative)**



5966 Heisley Road · Mentor, Ohio 44060 · 440.350.2543 · www.lcghd.org

Page 7

# At a Glance

Since Last Data Report Release*			
Metric	10/13	10/20	Change
Total Reported Cases (Cumulative)	1,770	1,884	+114
Total Reported Hospitalizations (Cumulative)	182	192	+10
Total Reported ICU Admissions (Cumulative)	42	42	
Total Reported Deaths (Cumulative)	57	57	
Average Age of Cumulative Cases	45	45	
Average Age of Fatal Cases	83	83	

October to Date (Data is preliminary and subject to change as newly reported cases are investigated)			
Cases with Verified Symptom Onset Date in October**	130		
Hospitalizations with Known Admission Date in October	10		
ICU Admissions with Known Hospital Admission Date in October	0		
COVID-19 Deaths Occurring in October	2		

\*Note this refers to cumulative total reported in each Wednesday Report.

\*\*Note this number lags until onset date is able to be verified by case interview. "Onset Date" in ODH CSV file actually refers to "Event Date," which is filled with date a test specimen was collected until onset date is verified by case.



# Lake County General Health District

REV: 10/20/2020

Public Health Prevent. Promote. Protect.

🕒 🗗 in 🐻