Keeping Streams Clean

DO NOT dump trash, waste, or yard clippings in a stream or pond or at its banks. **KEEP OUR WATERS CLEAN!**

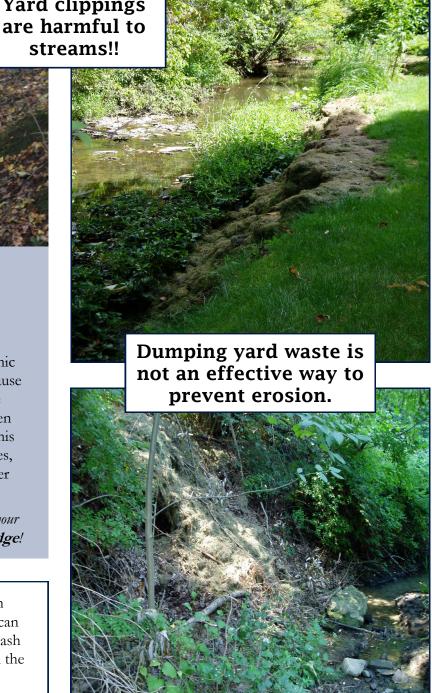


Compost Grass and Yard Waste

Dumping grass and yard waste at the water's edge results in an increase in organic matter getting into the stream or lake. Because there is more organic matter (food), the organisms will increase, and use up oxygen from the water during decomposition. This results in low oxygen levels for fish, turtles, and other desirable organisms in the water which can kill them.

Keep your pond or stream healthy by composting your yard waste! **Don't dump at the stream's edge!**

Dumping trash and yard waste on stream banks kills the plants growing there, which can contribute to erosion. If debris and trash wash into the stream, this can cause a blockage in the flow of a stream and cause flooding.





Is it ok to rinse or sweep my yard clippings to the storm drains?


NO!! After mowing your lawn, **DO NOT** hose down your driveway to rinse away yard waste or sweep any waste to storm drains at the curb!

Please properly dispose of yard waste!

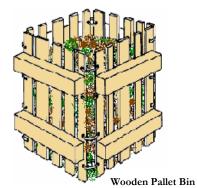
Purchase a **mulching lawnmower** to leave your grass clippings on the lawn, allowing them to work back into the soil, reducing the need for fertilizers. Also, it is easy to start your own compost pile. Just construct a bin or pile made of leaves, grass clippings, weeds and remains from garden plants. Also, add sawdust, wood ash, and kitchen scraps such as fruits, vegetable peels, coffee grounds, egg shells, brown lettuce, etc. DO NOT COMPOST MEATS, BONES, FATTY FOODS OR COOKING OILS. Fatty

For more detailed information and guidance on backyard composting, contact the local Health Department.

foods and oils will cause nuisances such as odors or pests.



Composting is Easy!









REV2: 11/27/2018









